

# Nickel-Catalyzed Stereodivergent Synthesis of *E*- and *Z*-Alkenes by Hydrogenation of Alkynes

Kathiravan Murugesan<sup>+</sup>,<sup>[a]</sup> Charles Beromeo Bheeter<sup>+</sup>,<sup>[b]</sup> Pim R. Linnebank,<sup>[b]</sup> Anke Spannenberg,<sup>[a]</sup> Joost N. H. Reek,<sup>\*[b]</sup> Rajenahally V. Jagadeesh,<sup>\*[a]</sup> and Matthias Beller<sup>\*[a]</sup>

A convenient protocol for stereodivergent hydrogenation of alkynes to *E*- and *Z*-alkenes by using nickel catalysts was developed. Simple Ni(NO<sub>3</sub>)<sub>2</sub>·6H<sub>2</sub>O as a catalyst precursor formed active nanoparticles, which were effective for the semihydrogenation of several alkynes with high selectivity for the *Z*-alkene (*Z*/*E* > 99:1). Upon addition of specific multidentate ligands (triphos, tetraphos), the resulting molecular catalysts were highly selective for the *E*-alkene products (*E*/*Z* > 99:1). Mechanistic

Introduction

C=C double bonds represent one of the most valuable functional groups in organic chemistry.<sup>[1]</sup> Therefore, the development of protocols to selectively obtain Z- or E-alkenes continues to be important because the absolute stereochemistry of the molecule is crucial for its physical properties.<sup>[1a-d,2]</sup> As an example, stilbenes have been used as parts of molecular motors, showing significant differences in their photochemistry depending on the *E*- and *Z*-configuration.<sup>[3]</sup> The most common synthetic pathway to obtain Z-alkenes is by semihydrogenation of alkynes with Lindlar's catalyst, which is based on expensive palladium doped with toxic lead salts.<sup>[4]</sup> E-alkene synthesis from alkynes is more difficult, and the most commonly practiced method is Birch-type reduction<sup>[5]</sup> with Na/NH<sub>3</sub> as a stoichiometric reducing reagent. Both approaches suffer from low functional-group tolerance. Because of these drawbacks, there is a continuing interest in more general alternative catalyst systems.<sup>[1c,d]</sup> The majority of investigations have focused on noble

[a] K. Murugesan, <sup>+</sup> Dr. A. Spannenberg, Dr. R. V. Jagadeesh, Prof. Dr. M. Beller
Leibniz-Institut für Katalyse e.V. an der Universität Rostock
Albert-Einstein-Str. 29a, 18059 Rostock (Germany)
E-mail: Jagadeesh.Rajenahally@catalysis.de
Matthias.Beller@catalysis.de
[b] Dr C B Rheeter <sup>+</sup> P B Linnebank Prof Dr J N H Reek

[0] Dr. C. D. Breeter, P. A. Linneburn, Prot. D. J. N. H. Neek Van't Hoff Institute for Molecular Sciences University of Amsterdam Science Park 904, 1098 XH, Amsterdam (The Netherlands) E-mail: J.N.H.Reek@uva.nl

- [<sup>+</sup>] These authors contributed equally to this work.
- Supporting Information and the ORCID identification number(s) for the
- author(s) of this article can be found under: https://doi.org/10.1002/cssc.201900784.
- © 2017 The Authors. Published by Wiley-VCH Verlag GmbH & Co. KGaA. This is an open access article under the terms of the Creative Commons Attribution Non-Commercial License, which permits use, distribution and reproduction in any medium, provided the original work is properly cited, and is not used for commercial purposes.

studies revealed that the Z-alkene-selective catalyst was heterogeneous whereas the E-alkene-selective catalyst was homogeneous. In the latter case, the alkyne was first hydrogenated to a Z-alkene, which was subsequently isomerized to the E-alkene. This proposal was supported by density functional theory calculations. This synthetic methodology was shown to be generally applicable in >40 examples and scalable to multigram-scale experiments.

metals such as Pd,<sup>[6]</sup> Ru,<sup>[7]</sup> Rh,<sup>[8]</sup> Au,<sup>[9]</sup> and Ir,<sup>[10]</sup> In addition, nonnoble metal catalysts based on Ni,<sup>[11]</sup> Co,<sup>[12]</sup> Fe,<sup>[13]</sup> Cu,<sup>[14]</sup> and  $Mn^{[15]}$  have also been reported. Most of these catalysts promote the selective formation of *Z*-alkenes. In case of hydrogenations, overreduction to form the corresponding alkane is a common pathway that lowers the chemoselectivity.

Interestingly, a limited number of homogeneous systems are known to transform alkynes to either E- or Z-alkenes, which often results in a mixture of isomers.[6g,h,7h,i,11d,g,16,17] In this regard, Liu and co-workers<sup>[12d]</sup> recently reported a ligand-controlled protocol for the stereodivergent synthesis of both Zand *E*-alkenes with cobalt catalysts by applying NH<sub>3</sub>BH<sub>3</sub> as a reducing agent. Earlier, Kusy and Grela reported a similar strategy by using different Ru-olefin complexes to semihydrogenate alkynes with NaH and HCOOH as reductants.<sup>[7b]</sup> Furthermore, Richmond and Moran have developed Ni-based catalysts with stoichiometric amounts of zinc and formic acid as reductant.<sup>[11d]</sup> All of these semireduction methods make use of stoichiometric amounts of reducing agents, which generates waste. In addition to these protocols, Ru,<sup>[7g]</sup> Pd,<sup>[6f]</sup> and Ir<sup>[10b]</sup> catalysts have been reported for the synthesis of Z- and E-alkenes through transfer hydrogenation. Regarding the reductant, the use of molecular hydrogen offers significant advantages because it is inexpensive and allows for 100% atom-efficient transformations. However, so far, only Rh-<sup>[8]</sup> and boranebased<sup>[16c]</sup> catalysts have been used for stereodivergent synthesis of both E- and Z-alkenes.

Nickel catalysts are commonly used for hydrogenations of a wide range of unsaturated compounds in the chemical industry and academic laboratories.<sup>[18]</sup> As a result, we anticipated that defined nickel complexes should also be active in alkyne hydrogenation. However, preventing overreduction to the corresponding alkanes could be challenging.<sup>[19]</sup> Herein, we describe the first protocols for stereodivergent Ni-catalyzed semi-

ChemSusChem	2019,	12,	3363 - 3369	
-------------	-------	-----	-------------	--

hydrogenation of alkynes. Both E- and Z-alkenes can be formed with excellent selectivity by using convenient nickel precursors in the presence or absence of phosphine ligands.

### **Results and Discussion**

#### Synthesis of E-alkenes

At the start of our investigations we were interested in the influence of phosphine ligands on the (chemo)selectivity of Nicatalyzed alkyne hydrogenations. The reaction of diphenylacetylene with molecular hydrogen was used as a benchmark system. To identify suitable Ni-catalysts, we tested several commercially available phosphines including privileged mono-, bi-, tri-, and tetradentate ligands in the presence of nickel nitrate.

Surprisingly, in all cases the reaction selectively afforded stilbenes, and only trace amounts of the corresponding alkane reduction products were observed. Interestingly, as shown in Table 1, simple monodentate arylphosphines (L1-L3) provided Z-alkenes with 99:1 selectivity (entries 1-3). Applying bisphosphine ligands gave mixtures of E- and Z-products (entries 4-7). Gratifyingly, the application of some tri- and tetradentate phosphines (L8-L10) predominantly afforded E-stilbenes. More specifically, in the presence of bis(2-diphenylphosphinoethyl)phenyl-phosphine (linear triphos, L9) and tris[2(diphenylphosphino) ethyl]phosphine (L10), full conversion of diphenylacetylene and excellent selectivity for the E-alkene product (E/Z selectivity > 99%, entries 9 and 10) was achieved with the nickel catalvst.

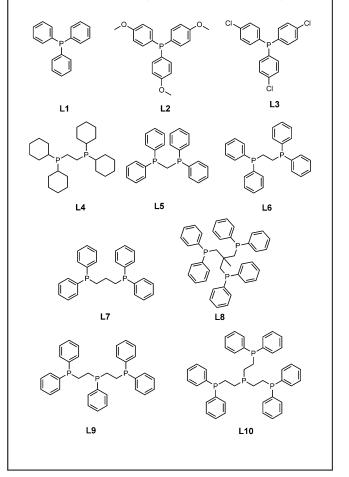
These results were in line with the nickel-triphos system with over-stoichiometric amounts of reducing agents (Zn+ HCOOH) reported by Richmond and Moran.<sup>[11d]</sup> To investigate this E-selective hydrogenation in more detail, the influence of the solvent was investigated with the Ni(NO<sub>3</sub>)<sub>2</sub>·6H<sub>2</sub>O/triphos (L9) system. If the reaction was performed in acetonitrile or isopropyl alcohol, very high (>99%) selectivity for the *E*-alkene was obtained, whereas the reactions in other solvents resulted in mixtures of the E- and the Z-product (Table S2 in the Supporting Information).

With a convenient system [Ni(NO<sub>3</sub>)<sub>2</sub>·6H<sub>2</sub>O/L9] in hand, we explored the substrate scope for this in situ-generated catalyst. Alkynes containing electron-donating or -withdrawing groups were selectively converted to obtain E-selective olefins in up to 98% yield (Scheme 1, products 5-22). Functional groups such as hydroxy groups, heterocycles, halide, silyl, and boronic ester groups were well tolerated (products 8-11 and 13-18). Even substrates with substituents that could be easily reduced, such as nitriles and ketones, were converted with excellent chemoselectivity, leaving the functional groups untouched (products 12, 18, and 22). To demonstrate the scalability of the Nitriphos system, semihydrogenation reactions of four substrates were performed at 1-10 g scale (Scheme 2). Similar yields and selectivities were obtained in all cases. Notably, the catalyst loading was decreased in gram-scale reactions: at 1 g scale, 3 mol% nickel catalyst was used (6 mol% ligand), whereas at a10 g scale only 2 mol% nickel was applied.

Table 1. Ligand effects in the semihydrogenation of diphenyl acetylene to obtain stilbenes.<sup>[a]</sup>

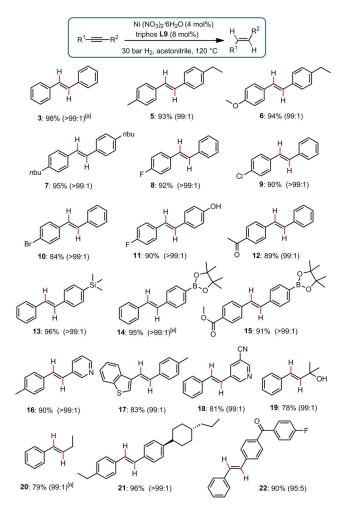
	Ph	(NO <sub>3</sub> )₂ <sup>.</sup> 6H₂O ligand 30 bar H₂, tonitrile, 120 °C	H Ph Ph + Pl 2: Z-alkene 3	H + Ph + P	Ph
Entry	Ligand	Conv.	Yield <b>2</b> + <b>3</b>	Selectivity	Yield 4
		[%]	[%]	( <i>E/Z</i> )	[%]
1	L1	98	95	1:99	2
2	L2	90	88	1:99	1
3	L3	97	94	1:99	2
4	L4	>99	96	5:95	2
5	L5	80	78	10:90	1
6	L6	>99	97	40:60	1
7	L7	>99	96	50:50	1
8	L8	>99	98	65:35	-
9	L9	>99	98	>99:1	-
10	L10	>99	98	>99:1	-

Reaction conditions: [a] diphenylacetylene (0.5 mmol), Ni(NO<sub>3</sub>)<sub>2</sub>·6 H<sub>2</sub>O (4 mol%), ligand (8 mol%), 30 bar H<sub>2</sub>, acetonitrile (2 mL), 120 °C, 15 h. Yields were determined by GC with n-hexadecane as standard. E/Z isomeric ratios were determined by GC-MS and NMR spectroscopy.

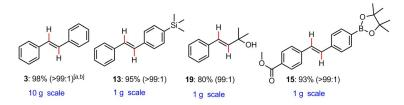


#### Synthesis of Z-alkenes

Next, we turned our interest to the selective synthesis of Z-stilbene by using Ni(NO<sub>3</sub>)<sub>2</sub>·6H<sub>2</sub>O in the presence of monodentate arylphosphines. Interestingly, similar reactivity and selectivity



**Scheme 1.** Ligand-controlled Ni-catalyzed synthesis of *E*-alkenes. Reaction conditions: alkyne (0.5 mmol), Ni(NO<sub>3</sub>)<sub>2</sub>·6 H<sub>2</sub>O (4 mol%), triphos (8 mol%), 30 bar H<sub>2</sub>, acetonitrile (2 mL), 120 °C, 15 h, isolated yields. [a] GC yields with *n*-hexadecane as standard. Values in parentheses refer to *E/Z* isomeric ratio determined by GC–MS and NMR spectroscopy.



**Scheme 2.** Practical utility of a Ni–triphos system for synthesis of *E*-alkenes. Reaction conditions: alkyne (1 g), Ni(NO<sub>3</sub>)<sub>2</sub>·6 H<sub>2</sub>O (3 mol%), triphos (6 mol%), 30 bar H<sub>2</sub>, acetonitrile (12 mL), 120 °C, 15 h, isolated yields, *E/Z* ratio was determined by GC–MS and NMR spectroscopy. [a] GC yields with *n*-hexadecane as standard. [b] alkyne (10 g), Ni(NO<sub>3</sub>)<sub>2</sub>·6 H<sub>2</sub>O (2 mol%), triphos (4 mol%), 30 bar H<sub>2</sub>, acetonitrile (120 mL), 120 °C, 15 h, GC yields. Values in parentheses refer to *E/Z* isomeric ratio determined by GC–MS and NMR spectroscopy.

(93% Z-stilbene with >99% selectivity) was observed in the absence of phosphines (Table 2, entry 1). Therefore, we evaluated different nickel(II) salts for the benchmark hydrogenation. As shown in Table 2,  $NiCl_2$ ,  $NiBr_2$ , and  $Ni(OAc)_2$  did not show any activity (entries 2–4).

# CHEMSUSCHEM Full Papers

Table 2. Hydrogenation of diphenylacetylene using different metal salts. <sup>[a]</sup> metal salt   PhPhPhNh2h2h30 bar H_2, acetonitrile, 120 °C $H \rightarrow H + Ph + $							
Entry	Metal precursor	Conv. [%]	Yield of alkene [%]	Selectivity ( <i>Z/E</i> )	Yield of alkane [%]		
1	Ni(NO <sub>3</sub> ) <sub>2</sub> ·6 H <sub>2</sub> O	99	93	99:1	6		
2	NiBr <sub>2</sub> ·xH <sub>2</sub> O	_	_	_	-		
3	NiCl <sub>2</sub> ·DME	_	_	_	-		
4	Ni(OAc) <sub>2</sub> ·4H <sub>2</sub> O	-	-	-	-		
5	Ni(OTf) <sub>2</sub>	65	59	99:1	5		
6	Ni(acac) <sub>2</sub>	50	45	99:1	4		
7	Co(NO <sub>3</sub> ) <sub>2</sub> ·6 H <sub>2</sub> O	-	-	-	-		
8	Fe(NO <sub>3</sub> ) <sub>3</sub> ·9H <sub>2</sub> O	-	-	-	-		
9	$Mn(NO_3)_2 \cdot 4H_2O$	-	-	-	-		
10 <sup>[b]</sup>	$Ni(NO_3)_2 \cdot 6 H_2O$	99	93	99:1	6		
11 <sup>[c]</sup>	$Ni(NO_3)_2 \cdot 6 H_2O$	99	93	99:1	6		
12 <sup>[d]</sup>	Ni(NO <sub>3</sub> ) <sub>2</sub> ·6 H <sub>2</sub> O	70	65	99:1	5		
Reaction conditions: [a] diphenylacetylene (0.5 mmol), metal salt (10 mol%), 30 bar H <sub>2</sub> , acetonitrile (2 mL), 120 °C, 15 h. Yields were determined by GC with <i>n</i> -hexadecane standard. <i>Z/E</i> isomeric ratios were determined by GC–MS and NMR spectroscopy. [b] 6 mol% catalyst loading. [c] 4 mol% catalyst loading. [d] 2 mol% catalyst loading. DME = ethylene							

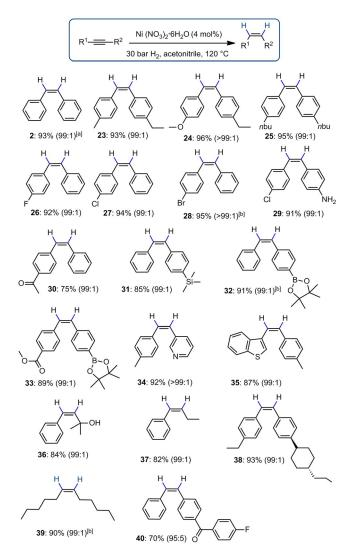
After finding that Ni(NO<sub>3</sub>)<sub>2</sub>·6 H<sub>2</sub>O was a convenient and inexpensive precatalyst for Z-selective semihydrogenation of alkynes, we evaluated its general applicability for different aromatic and aliphatic alkynes (Scheme 3). Gratifyingly, all investigated substrates were converted into the corresponding Z-alkenes in up to 96% yield with 99% selectivity (>99% Z/E). This simple Ni salt also exhibited excellent chemoselectivity. The generated active catalyst was compatible with halogen substituents (Br, Cl, F), and no significant dehalogenation was

glycol dimethyl ether; acac = acetylacetonate.

observed (products **26–29**) even though nickel complexes are generally known to be dehalogenation catalysts.<sup>[20]</sup> In addition, alkyne groups were selectively reduced in the presence of other sensitive groups such as silyl, boronic ester, ketone, and ester groups (products **30–33** and **40**). Furthermore, heterocyclic and aliphatic alkynes were also semihydrogenated to the respective *Z*-alkenes with excellent yield and stereoselectivity (products **34–35** and **39**).

After these successful semihydrogenation reactions of internal alkynes, we evaluated the semihydrogenation of terminal alkynes (Scheme 4). Selective hydrogenation of these substrates is more challenging because terminal alkenes are easier to hydrogenate than internal ones. Nevertheless, all terminal alkynes we studied were converted to the corresponding alkenes with good selectivity (Scheme 4, prod-

ucts **44–50**; **45** and **50** have 15 and 17% overhydrogenation product, respectively).

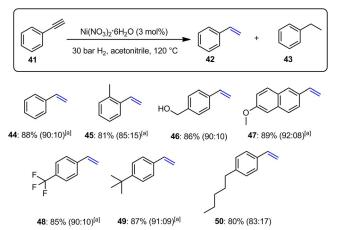


**Scheme 3.** Substrate scope for the synthesis of *Z*-alkenes. Reaction conditions: alkyne (0.5 mmol), Ni(NO<sub>3</sub>)<sub>2</sub>.6H<sub>2</sub>O (4 mol%), 30 bar H<sub>2</sub>, acetonitrile (2 mL), 120 °C, 15 h, isolated yields. [a] GC yields with *n*-hexadecane as standard. [b] 8 mol% Ni(NO<sub>3</sub>)<sub>2</sub>.6H<sub>2</sub>O. Values in parentheses refer to *Z/E* isomeric ratio determined by GC–MS and NMR spectroscopy.

#### **Mechanistic studies**

To determine if the catalyst was homogeneous or heterogeneous, we performed mercury tests<sup>[12c,d]</sup> for both the *Z*- and the *E*-alkene-selective catalyst systems. The ligand-free Ni(NO<sub>3</sub>)<sub>2</sub>·6 H<sub>2</sub>O catalyst system showed no conversion in the presence of a drop of Hg under otherwise identical conditions, which indicated that the active catalyst was heterogeneous. This was in line with the work of Bai and co-workers,<sup>[11e]</sup> who reported the formation of nickel nanoparticles from nickel salts during the reduction of alkynes to *Z*-alkenes with NaBH<sub>4</sub>. In general, semihydrogenation of alkynes gives *Z*-alkenes owing to *syn*-addition of adsorbed hydrogen on the surface of a heterogeneous catalyst.<sup>[4]</sup>

In contrast, the Ni-triphos (L9) catalyst system showed no change in catalytic activity in the presence of Hg and still produced the *E*-alkene with similar high selectivity, demonstrating that under these conditions the active species was homogene-

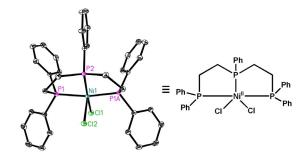


**CHEMSUSCHEM** 

**Full Papers** 

**Scheme 4.** Selective hydrogenation of terminal alkynes by Ni(NO<sub>3</sub>)<sub>2</sub>:6 H<sub>2</sub>O. Reaction conditions: alkyne (0.5 mmol), Ni(NO<sub>3</sub>)<sub>2</sub>:6 H<sub>2</sub>O (3 mol%), 30 bar H<sub>2</sub>, acetonitrile (2 mL), 120 °C, 15 h, isolated yields along with alkene/alkane ratio. [a] GC yields with *n*-hexadecane as standard.

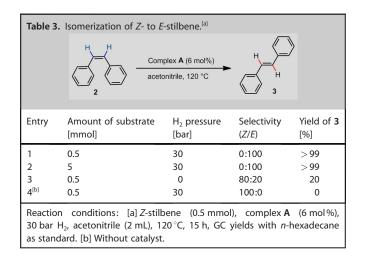
ous. To understand this active catalyst in more detail, we synthesized a Ni–triphos complex in quantitative yield (Section S6 in the Supporting Information). Crystals suitable for single-crystal XRD were grown by recrystallization in ethanol. Analysis of the solid-state structure showed that the complex was pentacoordinated and all the three phosphorous atoms were coordinated to the nickel center (Figure 1). The <sup>31</sup>P{<sup>1</sup>H} NMR spectrum of this complex in CDCl<sub>3</sub> solution (Figure S4 in the Supporting Information) displayed a doublet at  $\delta_P = 48$  ppm and a triplet at  $\delta_P = 110$  ppm, in line with a tridentate coordination to nickel in solution.



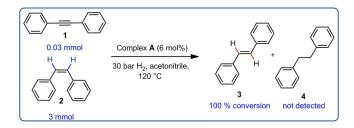
**Figure 1.** Molecular structure of complex **A** obtained by X-ray analysis. Displacement ellipsoids drawn at the 30% probability level. Hydrogen atoms omitted for clarity.

To investigate if the Ni complex **A** was active in the isomerization reaction, we added Z-stilbene to Ni complex **A** (6 mol%) at 120 °C under 30 bar H<sub>2</sub>. In this experiment, Z-stilbene was completely isomerized to *E*-stilbene within 15 h (Table 3, entries 1 and 2). Remarkably, not even traces of alkane were observed under these conditions. Surprisingly, the same experiment without H<sub>2</sub> gave 20% of *E*-stilbene, and isomerization was not observed without the addition of catalyst (entries 3 and 4). Interestingly, cobalt catalysts that have been used for *E*-selective alkyne semihydrogenation reactions have shown





similar isomerization behavior.<sup>[12d]</sup> In another control experiment, a mixture of diphenyl acetylene and Z-stilbene (1:100) was hydrogenated to mimic the reaction conditions under which most of the alkyne has been converted but no isomerization has taken place yet. Under standard experimental conditions with complex **A**, 100% *E*-stilbene was formed, and no overhydrogenated product was detected (Scheme 5). All these observations were in line with a mechanism in which the alkyne is first converted to the *Z*-alkene, which is subsequently isomerized to the *E*-alkene by a homogeneous nickel complex.



Scheme 5. Hydrogenation of a diphenylacetylene/Z-stilbene mixture with complex A. Reaction conditions: alkyne (0.03 mmol), alkene (3 mmol), complex A (6 mol%) or Ni(NO<sub>3</sub>)<sub>2</sub>·6 H<sub>2</sub>O (4 mol%), triphos (8 mol%), 30 bar H<sub>2</sub>, acetonitrile (2 mL), 120 °C, 15 h, isolated yields. GC yields with *n*-hexadecane as standard.

Therefore, we propose the following mechanism for the formation of *E*-alkenes, which consists of two cycles that both start with a Ni<sup>II</sup> monohydride species (Figure 2). Initially, the Nihydride species inserts into the alkyne, and the *Z*-alkene is formed after subsequent hydrogenolysis. In the second cycle, the molecular Ni–H complex inserts into the formed *Z*-alkene, leading to a nickel alkyl species. A similar insertion has been reported for alkene hydrogenation with nickel(II) phosphinebased systems.<sup>[18b]</sup> In contrast to such hydrogenations, the triphos-ligated complex undergoes bond rotation and  $\beta$ -hydride elimination to yield the *E*-alkene.

To validate the proposed mechanism, DFT calculations were conducted (see the Supporting Information for details, Figure S10).<sup>[21]</sup> All energy values are given in kcalmol<sup>-1</sup>. A tricoor-

**CHEMSUSCHEM** Full Papers

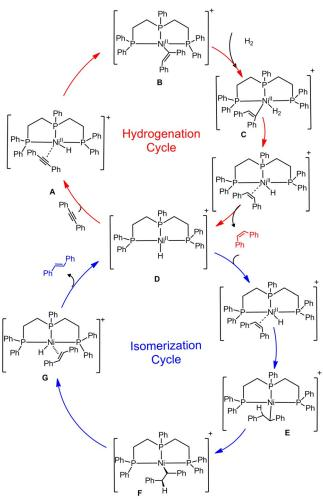
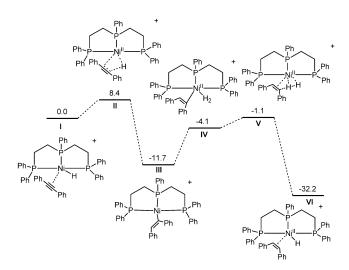
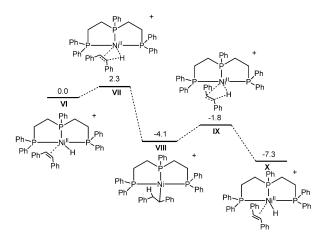


Figure 2. Proposed mechanism for the *E*-selective nickel-catalyzed hydrogenation of alkynes.

dinated Ni<sup>II</sup> hydride was used as the common intermediate for both cycles (Figures 3 and 4). The benchmark substrate diphenyl acetylene was used for the calculations. Insertion of the nickel monohydride into the alkyne moiety (II) has a low energy barrier, leading to intermediate III. Coordination of hydrogen to the nickel moiety (IV) is slightly uphill, and after the hydrogenolysis step (V), the Z-alkene is formed, and the nickel hydride species (VI) is regenerated. No transition state that directly forms the Z-alkene from hydrogenolysis was found because this would involve rotation around a double bond. For the isomerization cycle (Figure 4), the Z-stilbene coordinates to the nickel hydride, which subsequently inserts into the double bond (VII) to form intermediate VIII. The alkyl species is able to freely rotate around its axis, and the E-alkene (X) is formed via a  $\beta$ -hydride elimination transition state (IX). The barriers of isomerization are low, which explains the high chemoselectivity for the E-alkene obtained by using this system. Additionally, we computed hydrogen coordination to the nickel alkyl species (XI) and subsequent hydrogenolysis (XII) towards the alkane product (XIII) (Figure 5). The barrier for hydrogenation was almost 6 kcalmol<sup>-1</sup> higher compared with that of the  $\beta$ hydride elimination leading to the E-product, which is in line



**Figure 3.** DFT calculations for hydrogenation of diphenylacetylene to *Z*-stilbene. I was set at 0.0 kcalmol<sup>-1</sup>. All energies presented are in kcalmol<sup>-1</sup>.



**Figure 4.** DFT calculations for isomerization of *Z*-stilbene to *E*-stilbene. Intermediate **VI** was set at 0.0 kcalmol<sup>-1</sup>. All energies presented are in kcalmol<sup>-1</sup>.

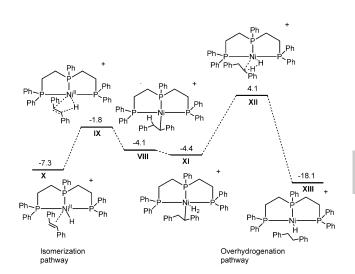


Figure 5. Comparison of the alkene hydrogenation step and  $\beta$ -hydride elimination step towards the *E*-stilbene product. Energies are presented relative to intermediate VI set at 0.0 kcal mol<sup>-1</sup>. All energies presented are in kcal mol<sup>-1</sup>.

with the high chemoselectivity because the alkane product was not formed in significant amounts.

# Conclusions

The first nickel-based catalysts for stereodivergent semihydrogenation of alkynes with molecular hydrogen is reported, as well as protocols for the preparation of both E- and Z-alkenes. These products were formed in an atom-efficient manner in high yields with excellent chemo- and stereoselectivity. The Zalkenes were selectively formed when simple Ni(NO<sub>3</sub>)<sub>2</sub> was used as a catalyst precursor. The presence of triphos as a tridentate ligand was needed to yield the corresponding E-alkenes (>99:1 selectivity). Mechanistic studies showed that the Ni(NO<sub>3</sub>)<sub>2</sub> system is heterogeneous, whereas the E-selective Nitriphos system operates as a homogeneous catalyst. Furthermore, the latter catalyst initially produced the Z-alkene, which subsequently isomerized to the E-alkene in a separate catalytic cycle. Notably, both nickel nanoparticles and the molecular-defined Ni-triphos catalyst tolerated a broad scope of molecules containing internal and terminal alkynes as well as different substituents and functional groups. Both catalyst systems were compatible with a benchtop set-up and could be applied to multigram-scale reactions.

# **Experimental Section**

Experimental details and spectra can be found in the Supporting Information. CCDC 1869414 contains the supplementary crystallographic data for this paper. These data can be obtained free of charge from The Cambridge Crystallographic Data Centre.

## Acknowledgements

We gratefully acknowledge the European Research Council (EU projects 670986-NoNaCat and 339 786-NAT\_CAT), the state of Mecklenburg-Vorpommern, the University of Amsterdam for the financial and general support. We thank the analytical staff of the Leibniz-Institute for Catalysis, Rostock for their excellent service.

# **Conflict of interest**

The authors declare no conflict of interest.

**Keywords:** alkenes · alkynes · hydrogenation · nickel · stereoselectivity

- a) Handbook of Homogeneous Hydrogenation (Eds.: J. G. de Vries, C. J. Elsevier), Wiley-VCH, Weinheim, 2007; b) J. M. J. Williams, Preparation of Alkenes: A Practical Approach, Oxford University Press, Oxford, 1996; c) C. Oger, L. Balas, T. Durand, J. M. Galano, Chem. Rev. 2013, 113, 1313– 1350; d) M. Crespo-Quesada, F. Cárdenas-Lizana, A.-L. Dessimoz, L. Kiwi-Minsker, ACS Catal. 2012, 2, 1773–1786; e) S. Shahane, C. Bruneau, C. Fischmeister, ChemCatChem 2013, 5, 3436–3459.
- [2] a) K. E. Brown, A. P. N. Singh, Y. L. Wu, A. K. Mishra, J. Zhou, F. D. Lewis, R. M. Young, M. R. Wasielewski, *J. Am. Chem. Soc.* **2017**, *139*, 12084– 12092; b) J. S. Carlson, P. Marleau, R. A. Zarkesh, P. L. Feng, *J. Am. Chem.*

ChemSusChem 2019, 12, 3363 - 3369

www.chemsuschem.org

 $^{\circ}$  © 2019 The Authors. Published by Wiley-VCH Verlag GmbH & Co. KGaA, Weinheim

**CHEMSUSCHEM Full Papers** 

Soc. 2017, 139, 9621-9626; c) P. Wei, J. X. Zhang, Z. Zhao, Y. Chen, X. He, M. Chen, J. Gong, H. H. Y. Sung, I. D. Williams, J. W. Y. Lam, B. Z. Tang, J. Am. Chem. Soc. 2018, 140, 1966-1975.

- [3] a) D. H. Waldeck, Chem. Rev. 1991, 91, 415; b) I. N. loffe, M. Quick, M. T. Quick, A. L. Dobryakov, C. Richter, A. A. Granovsky, F. Berndt, R. Mahrwald, N. P. Ernsting, S. A. Kovalenko, J. Am. Chem. Soc. 2017, 139, 15265-15274; c) S. Ikejiri, Y. Takashima, M. Osaki, H. Yamaguchi, A. Harada, J. Am. Chem. Soc. 2018, 140, 17308-17315; d) F. Liu, K. Morokuma, J. Am. Chem. Soc. 2012, 134, 4864-4876.
- [4] H. Lindlar, R. Dubuis, Org. Synth. 1966, 46, 89.
- [5] D. J. Pasto in Comprehensive Organic Synthesis, Vol. 8 (Eds.:B. M. Trost, I. Fleming), Pergamon Press, Oxford, 1991.
- [6] a) O. Verho, H. Zheng, K. P. J. Gustafson, A. Nagendiran, X. Zou, J.-E. Bäckvall, ChemCatChem 2016, 8, 773-778; b) Y. Lu, X. Feng, B. S. Takale, Y. Yamamoto, W. Zhang, M. Bao, ACS Catal. 2017, 7, 8296-8303; c) S. Furukawa, T. Komatsu, ACS Catal. 2016, 6, 2121-2125; d) M. P. Conley, R. M. Drost, M. Baffert, D. Gajan, C. Elsevier, W. T. Franks, H. Oschkinat, L. Veyre, A. Zagdoun, A. Rossini, M. Lelli, A. Lesage, G. Casano, O. Ouari, P. Tordo, L. Emsley, C. Copéret, C. Thieuleux, Chem. Eur. J. 2013, 19, 12234-12238; e) J. García-Calvo, P. Calvo-Gredilla, S. Vallejos, J. M. García, J. V. Cuevas-Vicario, G. García-Herbosa, M. Avella, T. Torroba, Green Chem. 2018, 20, 3875-3883; f) F. Luo, C. Pan, W. Wang, Z. Ye, J. Cheng, Tetrahedron 2010, 66, 1399-1403; g) R. Maazaoui, R. Abderrahim, F. Chemla, F. Ferreira, A. Perez-Luna, O. Jackowski, Org. Lett. 2018, 20, 7544-7549; h) E. Shirakawa, H. Otsuka, T. Hayashi, Chem. Commun. 2005, 5885-5886.
- [7] a) A. Guthertz, M. Leutzsch, L. M. Wolf, P. Gupta, S. M. Rummelt, R. Goddard, C. Fares, W. Thiel, A. Fürstner, J. Am. Chem. Soc. 2018, 140, 3156-3169; b) R. Kusy, K. Grela, Org. Lett. 2016, 18, 6196-6199; c) K. T. Neumann, S. Klimczyk, M. N. Burhardt, B. Bang-Andersen, T. Skrydstrup, A. T. Lindhardt, ACS Catal. 2016, 6, 4710-4714; d) K. Radkowski, B. Sundararaju, A. Fürstner, Angew. Chem. Int. Ed. 2013, 52, 355-360; Angew. Chem. 2013, 125, 373-378; e) I. N. Michaelides, D. J. Dixon, Angew. Chem. Int. Ed. 2013, 52, 806-808; Angew. Chem. 2013, 125, 836-838; f) D. Schleyer, H. G. Niessen, J. Bargon, New J. Chem. 2001, 25, 423-426; g) J. Li, R. Hua, Chem. Eur. J. 2011, 17, 8462-8465; h) S. Musa, A. Ghosh, L. Vaccaro, L. Ackermann, D. Gelman, Adv. Synth. Catal. 2015, 357, 2351-2357; i) M. K. Karunananda, N. P. Mankad, J. Am. Chem. Soc. 2015, 137, 14598-14601.
- [8] a) S. A. Jagtap, B. M. Bhanage, ChemistrySelect 2018, 3, 713-718; b) S. Furukawa, A. Yokoyama, T. Komatsu, ACS Catal. 2014, 4, 3581-3585.
- [9] a) J. L. Fiorio, R. V. Gonçalves, E. Teixeira-Neto, M. A. Ortuño, N. López, L. M. Rossi, ACS Catal. 2018, 8, 3516-3524; b) Y. S. Wagh, N. Asao, J. Org. Chem. 2015, 80, 847-851.
- [10] a) K. Tani, A. Iseki, T. Yamagata, Chem. Commun. 1999, 1821-1822; b) J. Yang, C. Wang, Y. Sun, X. Man, J. Li, F. Sun, Chem. Commun. 2019, 55, 1903-1906.
- [11] a) F. Alonso, I. Osante, M. Yus, Adv. Synth. Catal. 2006, 348, 305-308; b) M. D. de los Bernardos, S. Pérez-Rodríguez, A. Gual, C. Claver, C. Godard, Chem. Commun. 2017, 53, 7894-7897; c) H. Konnerth, M. H. G. Prechtl, Chem. Commun. 2016, 52, 9129-9132; d) E. Richmond, J. Moran, J. Org. Chem. 2015, 80, 6922-6929; e) X. Wen, X. Shi, X. Qiao, Z. Wu, G. Bai, Chem. Commun. 2017, 53, 5372-5375; f) R. Barrios-Francisco, J. J. Garcia, Inorg. Chem. 2009, 48, 386-393; g) T. Chen, J. Xiao, Y. Zhou, S. Yin, L.-B. Han, J. Organomet. Chem. 2014, 749, 51-54; h) K. Murugesan, A. S. Alshammari, M. Sohail, M. Beller, R. V. Jagadeesh, J. Catal. 2019, 370, 372-377.
- [12] a) C. Chen, Y. Huang, Z. Zhang, X.-Q. Dong, X. Zhang, Chem. Commun. 2017, 53, 4612-4615; b) F. Chen, C. Kreyenschulte, J. Radnik, H. Lund,

A.-E. Surkus, K. Junge, M. Beller, ACS Catal. 2017, 7, 1526-1532; c) K. Tokmic, A. R. Fout, J. Am. Chem. Soc. 2016, 138, 13700-13705; d) S. Fu, N. Y. Chen, X. Liu, Z. Shao, S. P. Luo, Q. Liu, J. Am. Chem. Soc. 2016, 138, 8588-8594.

- [13] a) D. Srimani, Y. Diskin-Posner, Y. Ben-David, D. Milstein, Angew. Chem. Int. Ed. 2013, 52, 14131-14134; Angew. Chem. 2013, 125, 14381-14384; b) S. C. Bart, E. Lobkovsky, P. J. Chirik, J. Am. Chem. Soc. 2004, 126, 13794-13807; c) T. N. Gieshoff, A. Welther, M. T. Kessler, M. H. G. Prechtl, A. Jacobi von Wangelin, Chem. Commun. 2014, 50, 2261-2264; d) G. Wienhöfer, F. A. Westerhaus, R. V. Jagadeesh, K. Junge, H. Junge, M. Beller, Chem. Commun. 2012, 48, 4827-4829; e) L. C. Misal Castro, H. Li, J.-B. Sortais, C. Darcel, Green Chem. 2015, 17, 2283-2303; f) D. Wei, C. Darcel, Chem. Rev. 2019, 119, 2550-2610.
- [14] a) N. Kaeffer, H.-J. Liu, H.-K. Lo, A. Fedorov, C. Copéret, Chem. Sci. 2018, 9, 5366-5371; b) T. Wakamatsu, K. Nagao, H. Ohmiya, M. Sawamura, Organometallics 2016, 35, 1354-1357; c) A. Fedorov, H.-J. Liu, H.-K. Lo, C. Copéret, J. Am. Chem. Soc. 2016, 138, 16502-16507.
- [15] a) A. Brzozowska, L. M. Azofra, V. Zubar, I. Atodiresei, L. Cavallo, M. Rueping, O. El-Sepelay, ACS Catal. 2018, 8, 4103-4109; b) Y. P. Zhou, Z. Mo, M. P. Luecke, M. Driess, Chem. Eur. J. 2018, 24, 4780-4784.
- [16] a) R. Shen, T. Chen, Y. Zhao, R. Qiu, Y. Zhou, S. Yin, X. Wang, M. Goto, L.-B. Han, J. Am. Chem. Soc. 2011, 133, 17037-17044; b) T. Schabel, C. Belger, B. Plietker, Org. Lett. 2013, 15, 2858-2861; c) Y. Liu, L. Hu, H. Chen, H. Du, Chem. Eur. J. 2015, 21, 3495-3501.
- [17] C. Belger, B. Plietker, Chem. Commun. 2012, 48, 5419-5421.
- [18] a) I. M. Angulo, A. M. Kluwer, E. Bouwman, Chem. Commun. 1998, 2689-2690; b) I. M. Angulo, E. Bouwman, J. Mol. Catal. A 2001, 175, 65-72; c) I. M. Angulo, E. Bouwman, M. Lutz, W. P. Mul, A. L. Spek, Inorg. Chem. 2001, 40, 2073 – 2082; d) T. J. Mooibroek, E. C. M. Wenker, W. Smit, I. Mutikainen, M. Lutz, E. Bouwman, Inorg. Chem. 2013, 52, 8190-8201; e) L. Zaramello, B. L. Albuquerque, J. B. Domingos, K. Philippot, Dalton Trans. 2017, 46, 5082-5090; f) N. G. Léonard, P. J. Chirik, ACS Catal. 2018, 8, 342-348.
- [19] a) K. V. Vasudevan, B. L. Scott, S. K. Hanson, Eur. J. Inorg. Chem. 2012, 4898-4906; b) R. C. Cammarota, C. C. Lu, J. Am. Chem. Soc. 2015, 137, 12486-12489; c) J. Wu, J. W. Faller, N. Hazari, T. J. Schmeier, Organometallics 2012, 31, 806-809; d) W. H. Harman, J. C. Peters, J. Am. Chem. Soc. 2012, 134, 5080-5082.
- [20] a) X. Ma, S. Liu, Y. Liu, G. Gu, C. Xia, Sci. Rep. 2016, 6, 25068; b) M. Weidauer, E. Irran, C. I. Someya, M. Haberberger, S. Enthaler, J. Organomet. Chem. 2013, 729, 53-59; c) J. Xiao, J. Wu, W. Zhao, S. Cao, J. Fluorine Chem. 2013, 146, 76-79; d) C. Rettenmeier, H. Wadepohl, L. H. Gade, Chem. Eur. J. 2014, 20, 9657-9665; e) C. Desmarets, S. Kuhl, R. Schneider, Y. Fort, Organometallics 2002, 21, 1554-1559; f) M. Stiles, J. Org. Chem. 1994, 59, 5381-5385.
- [21] DFT calculations were performed at the ZORA-BLYP-D3BJ/DZP level by using the ADF program. For nickel ZORA-BLYP-D3BJ/TZP was used; see a) G. te Velde, F. M. Bickelhaupt, E. J. Baerends, C. F. Guerra, S. J. A. van Gisbergen, J. G. Snijders, T. Ziegler, J. Comput. Chem. 2001, 22, 931-967; b) Amsterdam Modeling Suite, Software for Chemistry and Materials, http://www.scm.com; c) E. Van Lenthe, A. Ehlers, E. J. Baerends, J. Chem. Phys. 1999, 110, 8943-8953.

Manuscript received: March 19, 2019 Revised manuscript received: April 11, 2019 Accepted manuscript online: April 12, 2019 Version of record online: June 18, 2019